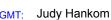


MONTHLY MEMBERSHIP PROGRESS REPORT

District 27 E1

Results as of: 7/31/2014

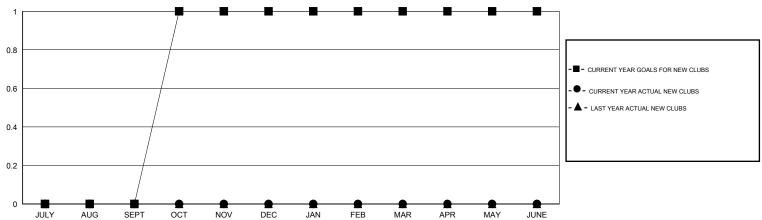


LOCATION WISCONSIN

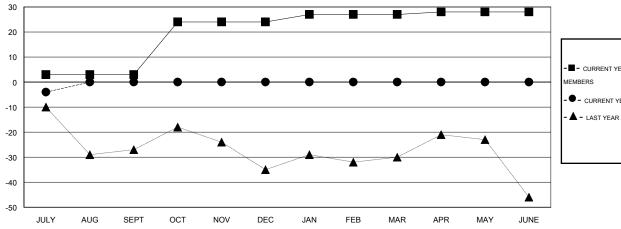
 $\mathsf{GMT}\;\mathsf{CA}\;1$

Clubs					Members				
RESULTS FOR 2014-2015					RESULTS FOR 2014-2015				
QUARTER	NEW CLUB GOAL	ACTUAL NEW CLUBS	ACTUAL DROPPED CLUBS	ACTUAL NET GAIN/ LOSS	QUARTER	NEW MEMBER GOAL	ACTUAL TOTAL MEMBERS ADDED	ACTUAL DROPPED MEMBERS	ACTUAL NET GAIN/ LOSS
JULY/AUG/SEPT	0	0	0	0	JULY/AUG/SEPT	3	9	13	-4
OCT/NOV/DEC	1	0	0	0	OCT/NOV/DEC	21	0	0	0
JAN/FEB/MAR	0	0	0	0	JAN/FEB/MAR	3	0	0	0
APR/MAY/JUNE	0	0	0	0	APR/MAY/JUNE	1	0	0	0

GOALS AND ACTUAL NEW CLUBS CUMULATIVE







ASSESSMENT DATA

-■-	CURRENT YEAR GOALS FOR I	NEW

CURRENT YEAR ACTUAL MEMBERS

- ▲ - LAST YEAR ACTUAL MEMBERS

DROPPED CLUBS: 0	
DROPPED MEMBERS	
DECEASED	1
CLUB CANCELLED	0
OTHER	12
TOTAL	13

5 CLUBS OF 48 ADDED 1 OR MORE NEW MEMBERS	GENDER DISTRIBUTION MALE 1,268 (75.75%) FEMALE 406 (24.25%)	
CLICK HERE FOR HEALTH	FAMILY UNIT MEMBERS	398

HEAD OF HOUSEHOLD

NON-HEAD OF HOUSEHOLD

197

201